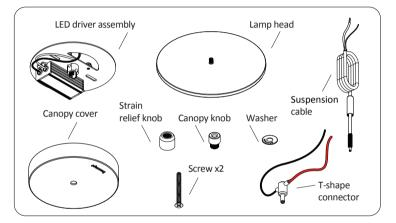
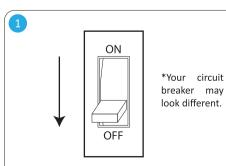
# Yurei pendant

## Assembly Instructions Suspension mount



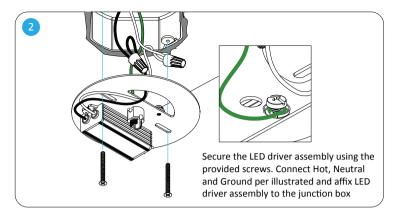
For video instructions, or instructions in other languages, please scan the QR code, or visit www.koncept.com/Yurei

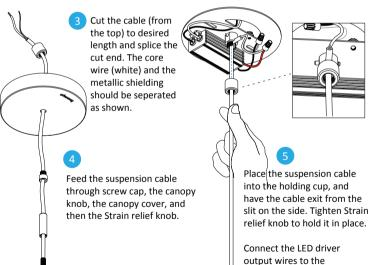






Shock Hazard. Electric shock could result in serious injury or death. Make sure circuit breaker is set to OFF before installation. Must be installed by a qualified electrician



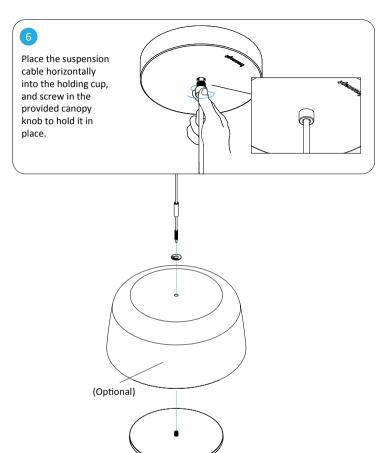


suspension cable. Connect

core wire. Connect the black

wire to the metallic shielding.

the red wire to the white

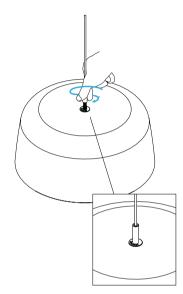


7 Connect the cable to the pendant head.

Optional: Sandwich a lamp shade in the middle. Place the provided washer on top of the shade (or the lamp head if not using a shade.



Tighten the screw cap to secure the connection to the pendant lamp head.



## Specifications

### Yurei pendant (Single)

Model YUP-S1-SW-???

#### Yurei pendant with lamp shade (Single)

Model YUP-S1-SW-???+????

Koncept Inc. 429 E. Huntington Drive Monrovia, CA 91016, USA Phone: 323-261-8999 Fax: 323-261-8998 Customer Support: support@koncept.com

Web Address: www.koncept.com

