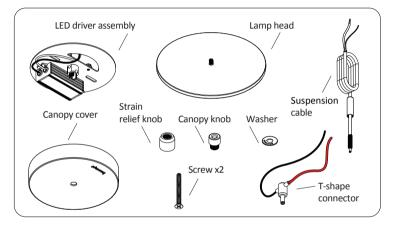
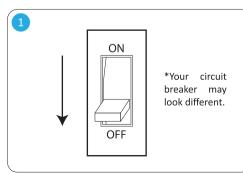
Yurei pendant

Assembly Instructions Flush mount



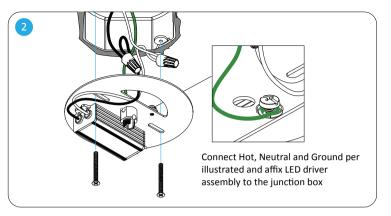
For video instructions, or instructions in other languages, please scan the QR code, or visit www.koncept.com/Yurei

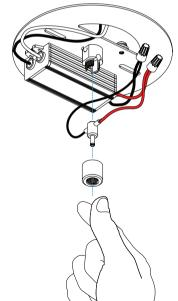






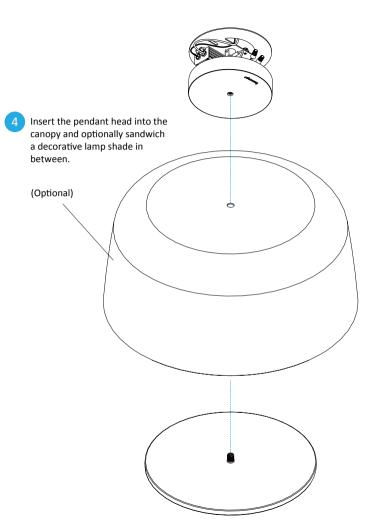
Shock Hazard. Electric shock could result in serious injury or death. Make sure circuit breaker is set to OFF before installation. Must be installed by a qualified electrician.



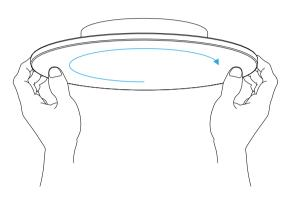




Connect the T-shape connector to the LED driver by connecting the red and black wires to the LED driver respectively. Place it in the receiving holder in the canopy, and screw in Strain relief knob to hold it in place.



Push pendant head into the canopy and turn clockwise until tight.



Specifications

Yurei pendant (Single)

Model YUP-S1-SW-???

Yurei pendant with lamp shade (Single)

Model YUP-S1-SW-???+????

Koncept Inc. 429 E. Huntington Drive Monrovia, CA 91016, USA Phone: 323-261-8999

Fax: 323-261-8998

Customer Support: support@koncept.com

Web Address: www.koncept.com

